



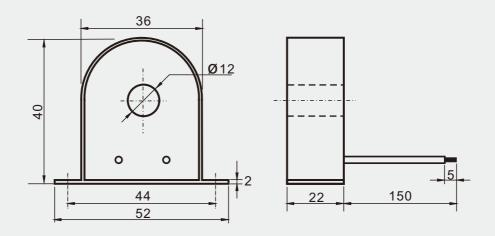
Characteristics:

Used as a current sensing device for utility energy meter Moisture-proof & vibration-resistant High insulation ability by epoxy resin encapsulation 130°C Insulation system material construction DC-tolerance version available (IEC62053-21 standard)

Technical parameters

Working temperature	-25°C ~ 75°C
Relative humidity	80% ~ 90%
Dielectric strength (primary Vs secondary)	> 3,000 V (1 min.)
Insulation resistance	> 50MΩ

Dimensions (mm)



Rated Primary Current I _p (A)	Max. Primary Current I _{max} (A)	Rated Secondary Current I _S (mA)	Turns Ratio N	Load Resistance R _b	Accuracy (%)	
10	60	4	1:2500	5Ω, 10Ω, 20Ω		
10	60	5	1:2000			
10	60	10	1:1000			
15	90	10	1:1500		0.1, 0.2, 0.5	
20	100	8	1:2500		2012	
20	100	10	1:2000			
20	100	20	1:1000			





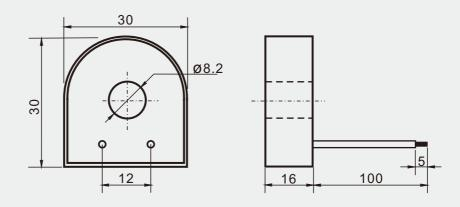
Characteristics:

Used as a current sensing device for utility energy meter Moisture-proof & vibration-resistant High insulation ability by epoxy resin encapsulation 130°C Insulation system material construction DC-tolerance version available (IEC62053-21 standard)

Technical parameters

Working temperature	-25°C ~ 75°C
Relative humidity	80%~90%
Dielectric strength (primary Vs secondary)	> 3,000 v (1 min.)
Insulation resistance	> 50MΩ

Dimensions (mm)



Rated Primary Current I _p (A)	Max. Primary Current Imax (A)	Rated Secondary Current I _S (mA)	Turns Ratio N	Load Resistance R _b	Accuracy (%)	
5	30	5	1:1000	5Ω, 10Ω, 20Ω		
10	60	4	1:2500			
10	60	5	1:2000			
15	60	10	1:1000		0.1, 0.2, 0.5	
20	90	10	1:1500			
20	100	10	1:2000			
20	100	20	1:1000			





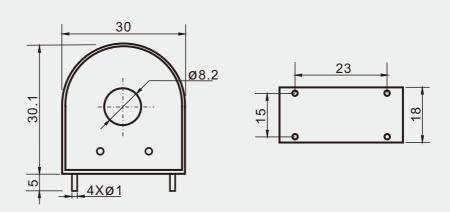
Characteristics:

Used as a current sensing device for utility energy meter Moisture-proof & vibration-resistant High insulation ability by epoxy resin encapsulation 130°C Insulation system material construction DC-tolerance version available (IEC62053-21 standard)

Technical parameters

Working temperature	-25°C ~ 75°C
Relative humidity	80% ~ 90%
Dielectric strength (primary Vs secondary)	> 3,000 V (1 min.)
Insulation resistance	> 50MΩ

Dimensions (mm)



Rated Primary Current Ip (A)	Max. Primary Current I _{max} (A)	Rated Secondary Current I _S (mA)	Turns Ratio N	Load Resistance R _b	Accuracy (%)	
15	60	10	1:1500			
10	60	10	1:1000			
10	60	4	1:2500			
10	100	10	1:1000	5Ω, 10Ω, 20Ω	0.1, 0.2	
10	100	4	1:2500	2012	2012	
20	100	10	1:2000			
20	100	8	1:2500			





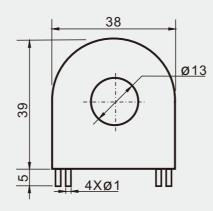
Characteristics:

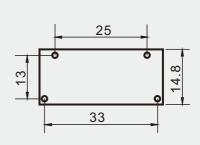
Used as a current sensing device for utility energy meter Moisture-proof & vibration-resistant High insulation ability by epoxy resin encapsulation 130°C Insulation system material construction DC-tolerance version available (IEC62053-21 standard)

Technical parameters

Working temperature	-25°C ~ 75°C
Relative humidity	80% ~ 90%
Dielectric strength (primary Vs secondary)	> 3,000 V (1 min.)
Insulation resistance	> 50MΩ

Dimensions (mm)





Rated Primary Current Ip (A)	Max. Primary Current I _{max} (A)	Rated Secondary Current I _S (mA)	Turns Ratio N	Load Resistance R _b	Accuracy (%)	
15	60	10	1:1500	5Ω, 10Ω, 20Ω		
10	60	10	1:1000			
10	60	4	1:2500			
10	100	10	1:1000		0.1, 0.2, 0.5	
10	100	4	1:2500		2012	
20	100	10	1:2000			
20	100	8	1:2500			





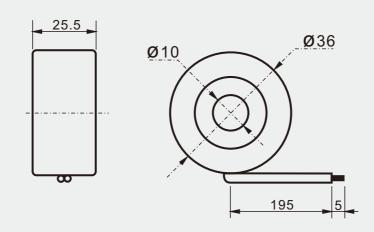
Characteristics:

Used as a current sensing device for utility energy meter Moisture-proof & vibration-resistant High insulation ability by epoxy resin encapsulation 130°C Insulation system material construction DC-tolerance version available (IEC62053-21 standard)

Technical parameters

Working temperature	-25°C ~ 75°C
Relative humidity	80% ~ 90%
Dielectric strength (primary Vs secondary)	> 3,000 V (1 min.)
Insulation resistance	> 50MΩ

Dimensions (mm)



Rated Primary Current I _p (A)	Max. Primary Current I _{max} (A)	Rated Secondary Current I _S (mA)	Turns Ratio N	Load Resistance R _b	Accuracy (%)		
5	30	2	1:2500	5Ω, 10Ω, 20Ω			
5	40	2	1:2500				
10	50	5	1:2000				
10	60	4	1:2500			0.1, 0.2, 0.5	
10	100	4	1:2500				
20	100	5	1:4000				
20	100	8	1:2500				





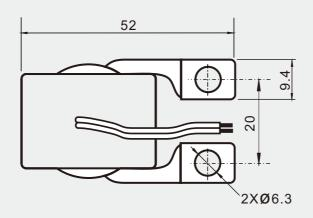
Characteristics:

Used as a current sensing device for utility energy meter Moisture-proof & vibration-resistant High insulation ability by epoxy resin encapsulation 130°C Insulation system material construction DC-tolerance version available (IEC62053-21 standard)

Technical parameters


Working temperature	-25°C ~ 75°C
Relative humidity	80%~90%
Dielectric strength (primary Vs secondary)	> 3,000 V (1 min.)
Insulation resistance	> 50MΩ

Dimensions (mm)



Rated Primary Current I _p (A)	Max. Primary Current Imax (A)	Rated Secondary Current I _S (mA)	Turns Ratio N	Load Resistance R _b	Accuracy (%)
10	100	2.5	1:4000	5Ω, 10Ω, 20Ω	
10	100	4	1:2500		040205
20	100	5	1:4000		0.1, 0.2, 0.5
20	100	8	1:2500		





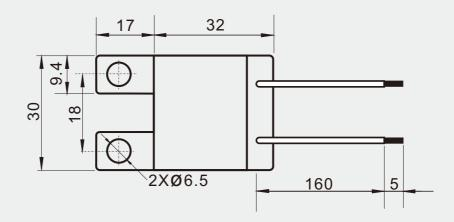
Characteristics:

Used as a current sensing device for utility energy meter Moisture-proof & vibration-resistant High insulation ability by epoxy resin encapsulation 130°C Insulation system material construction DC-tolerance version available (IEC62053-21 standard)

Technical parameters

Working temperature	-25°C ~ 75°C
Relative humidity	80%~90%
Dielectric strength (primary Vs secondary)	> 3,000 v (1 min.)
Insulation resistance	> 50MΩ

Dimensions (mm)



Rated Primary Current I _p (A)	Max. Primary Current I _{max} (A)	Rated Secondary Current I _S (mA)	Turns Ratio N	Load Resistance R _b	Accuracy (%)
10	60	5	1:2000	5Ω, 10Ω, 20Ω	0.1, 0.2, 0.5
10	60	10	1:1000		
15	90	5	1:3000		
20	120	5	1:4000		
20	120	10	1:2000		
30	120	10	1:3000		



SPLIT-CORE AC CURRENT SENSOR

YZCT-400

DESCRIPTION

Split-core Current Sensor detect AC current from 5 to 75 Amps passing through the window. Split-core Sensors are ideal for installation on existing electrical wiring by snapping around the conductor. The YZCT series have the highest industry standards both for interleaving joints and the self-locking mechanism.

SPECIFICATIONS

- Rated input from 5 Amp to 75 Amp
- 0.333Vac output at rated current
- Accuracy +1%
- · Accuracy at 10% to 130% of rated current
- Operates from 50Hz to 400Hz
- Phase angle < 2 degrees (valid 20A or higher)
- 8' twisted-pair lead, 22AWG
- Maximum Voltage: 600V (on bare conductor)
- Hinge guaranteed for 500 opening-closing cycles
- UL Recognized Insulation System
- 0.40" Window I.D.
- · Approximately 3 oz.

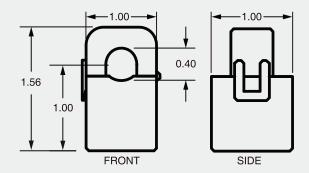
600V CLASS







Dimensions in inches



CATALOG NUMBER INPUT RATING YZCT-400-005 5 AMP YZCT-400-010 10 AMP YZCT-400-015 15 AMP YZCT-400-020 20 AMP YZCT-400-025 25 AMP YZCT-400-030 30 AMP YZCT-400-040 40 AMP YZCT-400-050 50 AMP YZCT-400-060 60 AMP YZCT-400-075 75 AMP



Wiring Diagram

